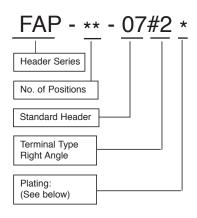
Latch Header (2.54mm, Right Angle)

FAP SERIES

ORDERING INFORMATION





Characteristics

Current Rating: 1.0A
Insulation Resistance: 1,000M | Minimum at 500 VDC
Withstanding Voltage: 1000 VAC for 1 minute

Withstanding Voltage: 1000 VAC for 1 minute Contact Resistance: 30m | Max. at 10mA Operating Temperature: $-20^{\circ}\text{C} \sim +105^{\circ}\text{C}$

Material and Finish

Insulator: High Temp Thermoplastic-UL94V-0 Contact: Copper Alloy

Plating: Mating Face Contacts: Au over Ni

Terminals: Au over Ni

Features

- 1. Right-angle terminals
- 2. Short latches
- 3. Optional plating finishes
- 4. Central polarizing key

TYPES OF PLATING

FAP Series

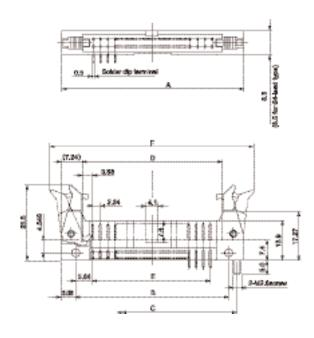
Plating Type	Plating Type	Mating Face	Terminais		
	Ni 2.5 ~ 4.5 µm	Au 0.30 µm Min.	Au 0.05 µm Min.		

CONNECTOR DIMENSIONS (reference only)

FAP Series

Part Number	No. of Positions	Pitch	A	В	C	٥	E	F
FAP1007# 2	10	2.54 mm	32.00	21.84	27.94	17.52	10.16	44.00
FAP1607# 2	16	2.54 mm	39.62	29.48	35.56	25.14	17.78	51.50
FAP2007# 2	20	2.54 mm	44.70	34.54	40.64	30.22	22.86	56.50
FAP2607# 2	26	2.54 mm	52.32	42.16	48.26	37.84	30.48	63.50
FAP3407# 2	34	2.54 mm	62.48	52.32	58.42	48.00	40.64	73.50
FAP4007# 2	40	2.54 mm	70.10	59.94	66.04	55.62	48.26	82.00
FAP5007# 2	50	2.54 mm	82.80	72.64	78.74	68.32	60.96	93.80
FAP8007# 2	60	2.54 mm	95.50	85.34	91.44	81.02	73.66	106.50
FAP6407# 2	64	2.54 mm	100.58	90.42	96.52	86.10	78.74	112.00

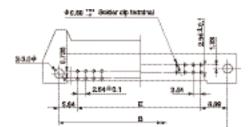
Connector Outline Dimensions



Contact Detail



PCB Layout



Streight

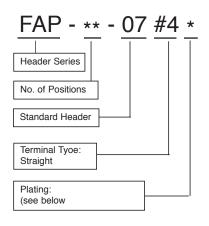
Right angle

Latch Header (2.54mm, Straight)

FAP SERIES

ORDERING INFORMATION





Characteristics

Current Rating: 1.0 A
Insulation Resistance: 1,00

Material and Finish

Insulator: High Temp Thermoplastic-UL94V-0 Contact: Copper Alloy

Plating: Mating Face Contacts: Au over Ni

Terminals: Au over Ni

Features

- 1. Straight terminals
- 2. Short latches
- 3. Optional plating finishes
- 4. Central polarizing key

TYPES OF PLATING

FAP Series

Plating Type	Plating Type	Mating Face	Terminals		
	Ni 2.5 ~ 4.5 µm	Au 0.30 µm Min.	Au 0.05 µm Min.		

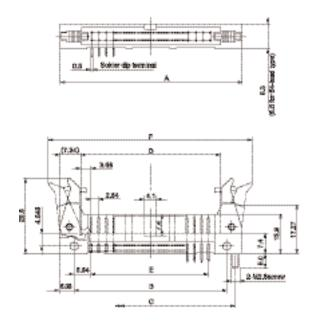
CONNECTOR DIMENSIONS (reference only)

FAP Series

Part Number	No. of Positions	Pitch	Α	В	C	D	E	F
FAP1007#4	10	2.54 mm	32.00	21.84	27.94	17.52	10.16	44.00
FAP1607# 4	16	2.54 mm	39.62	29.48	35.56	25.14	17.78	51.50
FAP2007# 4	20	2.54 mm	44.70	34.54	40.64	30.22	22.86	56.50
FAP2607# 4	26	2.54 mm	52.32	42.18	48.26	37.84	30.48	63.50
FAP3407# 4	34	2.54 mm	62.48	52.32	58.42	48.00	40.64	73.50
FAP4007# 4	40	2.54 mm	70.10	59.94	66.04	55.62	48.26	82.00
FAP5007# 4	50	2.54 mm	82.80	72.64	78.74	68.32	60.96	93.80
FAP6007# 4	60	2.54 mm	95.50	85.34	91.44	81.02	73.66	106.50
FAP6407# 4	64	2.54 mm	100.58	90.42	96.52	86.10	78.74	112.00

APPLICABLE DIMENSIONS (reference only)

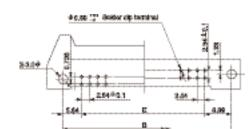
Connector Outline Dimensions



Contact Detail



PCB Layout



Right angle