

MM20-33366-000


MEMS Microphone

The MM20 is a miniature, high- performance, low power, bottom port silicon microphone with best SNR and extended dynamic range. Using Knowles' proven high performance MEMS technology, the MM20 consists of an acoustic sensor, a low noise input buffer, and an output amplifier. These devices are suitable for applications where excellent wideband audio performance and RF immunity are required.

Product Features

- Small Package / Bottom Port
- Highest SNR >70 dB A
- Lower Resonance
- Extended Dynamic Range

- Maximum RF Protection
- Ultra-Stable Performance
- Standard SMD Reflow
- Omnidirectional



Acoustic & Electrical Specifications

Table 1: General Microphone Specifications

Test Conditions: 21 \pm 2°C, 50 \pm 5% R.H., V_{DD} =0.9V and no load unless otherwise indicated

Parameter		Minimum	Nominal	Maximum	Units		
Sup	ply Voltage (V _{DD})	0.9	0.9	1.3	V	operating range	
Sensitivity	100 Hz	-3	-1	+1	dB	dB re sensitivity @ 1kHz	
	1 kHz	-58	-55	-52	dB	dB re 1V / 0.1 Pa	
	10 kHz	-3	0	+3	dB	dB re sensitivity @ 1kHz	
	Peak	-	8	-	dB	dB re sensitivity @ 1kHz	
	Peak Frequency	-	19.5	-	kHz	-	
Low Fr	equency Roll-Off	-	55	-	Hz	-3dB re sensitivity @ 1kHz	
Supp	ly Current (Drain)	22	38	48	μA	-	
Output L	oad Voltage (V _L)	0.45	0.55	0.65	V	after settled (open load)	
Input-Referred N	oise, A-Weighted	-	23.5	27	dB SPL	20 Hz to 20kHz bandwidth	
Signal to Noise R	atio, A-Weighted	-	70.5	-	dB A	20 Hz to 20kHz bandwidth	
		-	15	-	dB SPL	@100 Hz	
Input-Referred Noise, 1/3 rd Octave		-	10	-	dB SPL	@1 kHz	
		-	14	-	dB SPL	@10 kHz	
Output Impedance		3850	5100	6350	Ω	@ 1 kHz	
	Start Up Time	-	<0.5	-	seconds	sensitivity stable within +/- 0.2dB	
Acoust	ic Overload Point	-	121	-	dB SPL	10% THD @ 1 kHz	
Power Suppl	y Rejection Ratio	-	-32	-24	dB	@ 1kHz	
	0.70-0.96 GHz 90 V/m	-	-	25	dB SPL		
Input-Referred EMI	1.4-2.0 GHz 50 V/m	-	-	15	dB SPL	IEC 60118-13 Ed. 4.0	
	2.0-2.7 GHz 35V/m	-	-	15	dB SPL		
Input P	eferred Vibration	-	54	-	dB SPL	blocked port, 1g acceleration, sensitivity @ 1kHz	
Input Referred Vibration		-	65	-	dB SPL	open port, 1g acceleration, sensitivity @ 1kHz	
Humidity Coefficient		-	0.0	-	dB	per %RH	
Storage Temperature		-40	-	+100	°C	-	
Operating Temperature		-17	-	+63	°C	-	
Directivity		Omnidirectional			-		
	Polarity	Increasing output voltage			Increasing pressure at inlet		
ESD Tolerance		MIL – STD – 750 Class 2 Rating EOS / ESD – S5.1 – 1993 Class 2 Rating					

Sensitivity, Output Impedance, A-Weighted Noise, and Supply Current are 100% tested.

Functional operation at these or any other conditions beyond those indicated under "Acoustic & Electrical Specifications" is not implied. Exposure beyond those indicated under "Acoustic & Electrical Specifications" for extended periods may affect device reliability.

Frequency Response

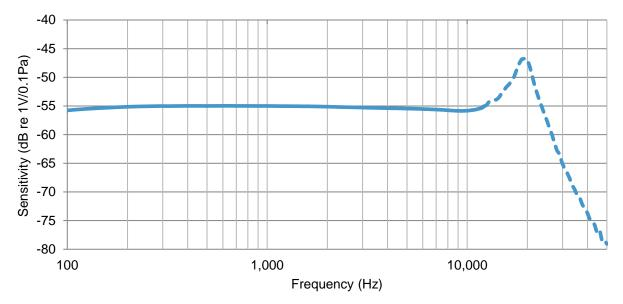
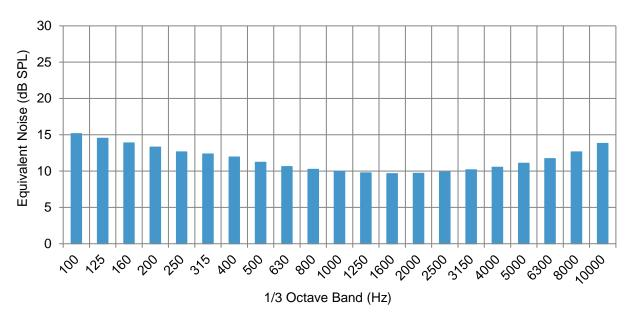


Figure 1: Typical frequency response measured in a pressure cavity under nominal conditions (Table 1). Response above 10 kHz is typical in free field and not measured in the pressure cavity.



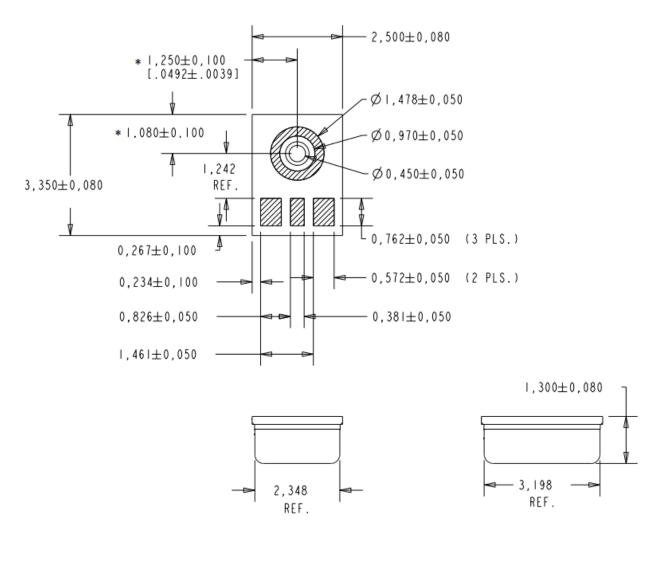
3rd Octave Equivalent Noise

Figure 1: Typical Equivalent Noise under nominal conditions (Table 1)

www.knowles.com

Revision: C Sheet 3 of 8

Mechanical Specifications



Notes: Metal can may be flush with, but not extend past, edge of microphone base on four sides.

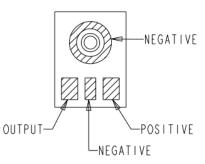
"*" Denotes dimension applies to the center of ground ring.

Pick Area only extends to 0.25 mm of any edge or hole unless otherwise specified.

Dimensions in millimeters [inches]



TERMINAL DEFINITION

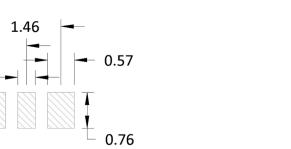


Example Land Pattern

0.73

0.38

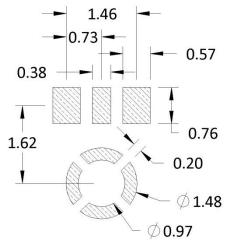
1.62



Ø**0.97**

Ø 1.48





Dimensions are in millimeters unless otherwise specified. Notes: Further optimizations based on application should be performed.

	LASER MARK-
# Characters	· · · · ·
3 (366)	
2	· · ·
1	BOTTOM
5	HALF NNNPPY
2	LLLLSS

Symbol	Definition	# Characters
N	Part Number (last three digits)	3 (366)
Р	Production Week	2
Y	Production Year	1
L	Last 5 characters of Oracle Lot Number	5
S	Sub-lot Number	2

Dimensions are in millimeters unless otherwise specified. Notes: Vacuum pickup only in the pick area indicated in Mechanical Specifications.

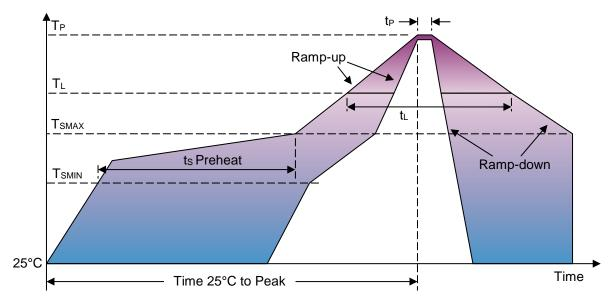
Tape & reel per EIA-481.

Labels applied directly to reel and external package.

Shelf life: Twelve (12) months when devices are to be stored in factory supplied, unopened ESD moisture sensitive bag under maximum environmental conditions of 30°C.

www.knowles.com 09/05/19 © Copyright 2017 Knowles

Recommended Reflow Profile



Profile Feature	Pb-Free
Ramp-up rate (25°C to T _{SMIN})	3°C/second (see note)
Average Ramp-up rate (T _{SMAX} to T _P)	3°C/second max.
Preheat Temperature Min (T_{SMIN}) Temperature Max (T_{SMAX}) Time (T_{SMIN} to T_{SMAX}) (t_S) Time maintained above:	150°C 200°C 60-180 seconds
Temperature (T∟) Time (t∟)	217°C 60-150 seconds
Peak Temperature (T _P)	260°C
Time within 5°C of actual Peak Temperature (tP)	20-40 seconds
Ramp-down rate (T _P to T _{SMAX})	6°C/second max
Time 25°C to Peak Temperature	8 minutes max

Notes: Based on IPC/JDEC J-STD-020 Revision C.

All temperatures refer to topside of the package, measured on the package body surface Ramp-up rate (25°C to T_{SMIN}) can be optimized based on application.

Additional Notes

- (A) MSL (moisture sensitivity level) Class 1.
- (B) Maximum of 3 reflow cycles is recommended.
- (C) In order to minimize device damage:
 - Do not board wash or clean after the reflow process.
 - Do not brush board with or without solvents after the reflow process.
 - Do not directly expose to ultrasonic processing, welding, or cleaning.
 - Do not insert any object in port hole of device at any time.
 - Do not apply over 30 psi of air pressure into the port hole.
 - Do not pull a vacuum over port hole of the microphone.
 - Do not apply a vacuum when repacking into sealed bags at a rate faster than 0.5 atm/sec.

09/05/19 © Copyright 2017 Knowles

Materials Statement

Meets the requirements of the European RoHS directive 2011/65/EC as amended.

Meets the requirements of the industry standard IEC 61249-2-21:2003 for halogenated substances and Knowles Green Materials Standards Policy section on Halogen-Free.

Product is Beryllium Free according to limits specified on the Knowles Hazardous Material List (HSL for Products).

Ozone depleting substances are not used in the product or the processes used to make the product, including compounds listed in Annex A, B, and C of the "Montreal Protocol on Substances That Deplete the Ozone Layer."

This product meets RoHS and REACH requirements as of date of publication. To receive latest certificate of compliance, send email to <u>environmental@knowles.com</u>

Reliability Specifications

Test	Description		
Reflow	5 reflow cycles with peak temperature of +260°C		
High Temperature Storage	+105°C environment for 1,000 hours (IEC 68-2-2 Test Ba)		
Low Temperature Storage	-40°C environment for 1,000 hours (IEC 68-2-1 Test Aa)		
High Temperature Bias	+105°C environment while under bias for 1,000 hours (IEC 68-2-2 Test Ba)		
Low Temperature Bias	-40°C environment while under bias for 1,000 hours (IEC 68-2-1 Test Aa)		
Temperature/Humidity Bias	+85°C/85% R.H. environment while under bias for 1,000 hours (JESD22-A101A-B)		
Thermal Shock	100 cycles of air-air thermal shock from -40°C to +125°C with 15 minute soaks (IEC 68-2-4)		
Vibration	16 minutes in each X, Y, Z axis from 20 to 2,000 Hz with peak acceleration of 20 G (MIL 883E, Method 2007.2,A)		
Mechanical Shock	3 pulses of 10,000 G in each of the X, Y, and Z directions (IEC 68-2-27 Test Ea)		
ESD-HBM	3 discharges of ±2kV direct contact to I/O pins (MIL 883E, Method 3015.7)		
ESD-LID/GND	3 discharges of ±8kV direct contact to lid while unit is grounded (IEC 61000-4-2)		
ESD-MM	3 discharges of ±200V direct contact to IO pins (ESD STM5.2)		

Notes: After reliability tests are performed, the sensitivity of the microphones shall not deviate more than 3dB from their initial value. After 3 reflow cycles, the sensitivity of the microphones shall not deviate more than 1 dB from its initial value.

Revision: C Sheet 7 of 8

Specification Revisions

Revision	Specification Changes	Date
А	Initial Release	4/20/2018
В	Update sensitivity specification at 10kHz per typical production microphone	10-17-19
С	Update Temperature Specification	09-05-19

Date of Publication: 20 April 2018

Information contained herein is subject to change without notice. It may be used by a party at their own discretion and risk. We do not guarantee any results or assume any liability in connection with its use. This publication is not to be taken as a license to operate under any existing patents.

Knowles Corporation	Phone: (630) 250-5100	
1151 Maplewood Drive	Fax: (630) 250-0575	
Itasca, Illinois 60143	sales@knowles.com	
knowles.com	Datasheet SPK2638LM4H-Ex Rev B	© Copyright 2015 Knowles

© 2017, Knowles Electronics, LLC, Itasca, IL USA, – All Rights Reserved. Knowles and the logo are trademarks of Knowles Electronics, LLC.