Vishay Dale

Thick Film Chip Resistors, Industrial / High Reliability

www.vishay.com

MATERIAL SPECI	FICATIONS
Resistive element	Ruthenium oxide
Encapsulation	Ероху
Substrate	96 % alumina
Termination	Solder-coated nickel barrier
Solder finish	Pure tin or tin / lead solder alloy

FEATURES

- Same materials and construction as MIL-PRF-55342 chip resistors
- Undergoes group A testing to MIL-PRF-55342 (precap visual inspection, thermal shock, DC resistance, 100 % visual inspection) prior to shipping



- Construction is sulfur impervious against a high sulfur environment (ASTM B 809-95 test method)
 Available HALOGEN
- method)
 FREE
 Termination: tin / lead wraparound termination over nickel barrier. Also available with lead (Pb)-free wraparound terminations
- Capability to develop specific reliability programs designed to customer requirements
- Size, value, packaging and materials can be customized for special customer requirements
- Operating temperature range: -65 °C to +155 °C
- For zero ohm jumpers, see Vishay Dale's RCWP Jumper datasheet (<u>www.vjshay.com/doc?31017</u>)
- Material categorization: for definitions of compliance please see <u>www.vishay.com/doc?99912</u>

Note

* This datasheet provides information about parts that are RoHS-compliant and / or parts that are non RoHS-compliant. For example, parts with lead (Pb) terminations are not RoHS-compliant. Please see the information / tables in this datasheet for details

STANDAR	D ELECTRIC	AL SPI	ECIFICATIONS				
GLOBAL MODEL	HISTORICAL MODEL	CASE SIZE	POWER RATING ⁽¹⁾ P _{70°C} W	MAXIMUM WORKING VOLTAGE ⁽²⁾ V	RESISTANCE RANGE Ω	TOLERANCE ± %	TEMPERATURE COEFFICIENT ± ppm/°C
RCWP0201	RCWP-0201	0201	0.05	30	10 to 46	5, 10	300
nGWF0201	NGWF-0201	0201	0.05	30	47 to 1M	1, 2, 5, 10	100, 200, 300
					1 to 9.1	2, 5, 10	200, 300
RCWP0502	RCWP-0502	0502	0.05	40	10 to 22M	1, 2, 5, 10	100, 200, 300
					10 to 10M	0.5	100, 200, 300
					1 to 9.1	2, 5, 10	200, 300
RCWP0302	RCWP-0302	0302	0.04	15	10 to 22M	1, 2, 5, 10	100, 200, 300
					10 to 10M	0.5	100, 200, 300
					1 to 9.1	2, 5, 10	200, 300
RCWP0402	RCWP-0402	0402	0.05	30	10 to 22M	1, 2, 5, 10	100, 200, 300
					10 to 10M	0.5	100, 200, 300
					1 to 5.1	2, 5, 10	200, 300
RCWP0603	RCWP-0603	0603	0.10	50	5.6 to 22M	1, 2, 5, 10	100, 200, 300
					5.62 to 10M	0.5	100, 200, 300
					1 to 9.1	2, 5, 10	200, 300
RCWP0540	RCWP-540	0504	0.08	40	10 to 22M	1, 2, 5, 10	100, 200, 300
					10 to 10M	0.5	100, 200, 300
					1 to 9.1	2, 5, 10	200, 300
RCWP0550	RCWP-550	0505	0.125	50	10 to 22M	1, 2, 5, 10	100, 200, 300
					10 to 10M	0.5	100, 200, 300
					1 to 5.1	2, 5, 10	200, 300
RCWP0575	RCWP-575	0705 ⁽³⁾	0.15	70	5.6 to 22M	1, 2, 5, 10	100, 200, 300
					5.62 to 10M	0.5	100, 200, 300
					1 to 5.1	2, 5, 10	200, 300
RCWP5100	RCWP-5100	1005	0.20	100	5.6 to 22M	1, 2, 5, 10	100, 200, 300
					5.62 to 10M	0.5	100, 200, 300
					1 to 5.1	2, 5, 10	200, 300
RCWP1206	RCWP-1206	1206	0.25	100	5.6 to 22M	1, 2, 5, 10	100, 200, 300
					5.62 to 10M	0.5	100, 200, 300

Revision: 10-Mar-17

Document Number: 31011

THIS DOCUMENT IS SUBJECT TO CHANGE WITHOUT NOTICE. THE PRODUCTS DESCRIBED HEREIN AND THIS DOCUMENT ARE SUBJECT TO SPECIFIC DISCLAIMERS, SET FORTH AT www.vishay.com/doc?91000



Vishay Dale

RCWP

STANDAR	D ELECTRIC	AL SPI	ECIFICATIONS				
GLOBAL MODEL	HISTORICAL MODEL	CASE SIZE	POWER RATING ⁽¹⁾ P _{70 °C} W	MAXIMUM WORKING VOLTAGE ⁽²⁾ V	RESISTANCE RANGE Ω	TOLERANCE ± %	TEMPERATURE COEFFICIENT ± ppm/°C
					1 to 5.1	2, 5, 10	200, 300
RCWP5150	RCWP-5150	1505	0.35	125	5.6 to 22M	1, 2, 5, 10	100, 200, 300
					5.62 to 10M	0.5	100, 200, 300
					1 to 5.1	2, 5, 10	200, 300
RCWP1100	RCWP-1100	1010	0.50	100	5.6 to 22M	1, 2, 5, 10	100, 200, 300
					5.62 to 10M	0.5	100, 200, 300
					1 to 5.1	2, 5, 10	200, 300
RCWP1210	RCWP-1210	1210	0.50	200	5.6 to 22M	1, 2, 5, 10	100, 200, 300
					5.62 to 10M	0.5	100, 200, 300
					1 to 5.1	2, 5, 10	200, 300
RCWP7225	RCWP-7225	2208	0.60	200	5.6 to 22M	1, 2, 5, 10	100, 200, 300
					5.62 to 10M	0.5	100, 200, 300
					1 to 5.1	2, 5, 10	200, 300
RCWP2010	RCWP-2010	2010	0.80	200	5.6 to 22M	1, 2, 5, 10	100, 200, 300
					5.62 to 10M	0.5	100, 200, 300
					1 to 5.1	2, 5, 10	200, 300
RCWP2512	RCWP-2512	2512	1.0	200	5.6 to 22M	1, 2, 5, 10	100, 200, 300
					5.62 to 10M	0.5	100, 200, 300

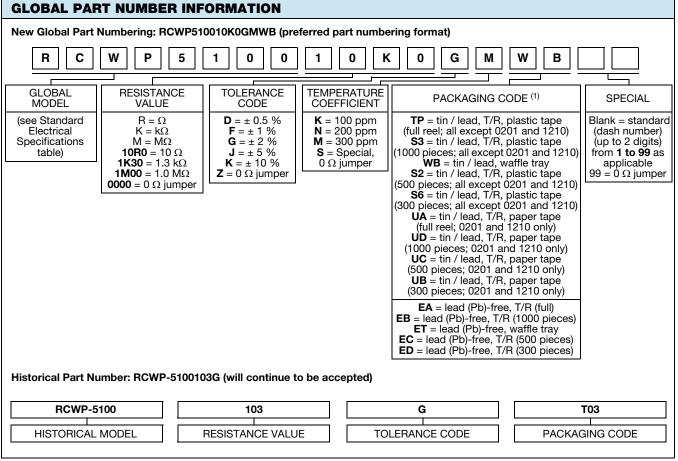
Notes

Consult factory for extended resistance range

(1) Power rating depends on the maximum temperature at the solder point, the component placement density and the substrate material.

⁽²⁾ Continuous working voltage shall be $\sqrt{P \times R}$ or maximum working voltage, whichever is less ⁽³⁾ MIL case size 0705 and EIA case size 0805 are dimensionally the same

⁹ MIL case size 0705 and EIA case size 0805 are dimensionally th



Notes

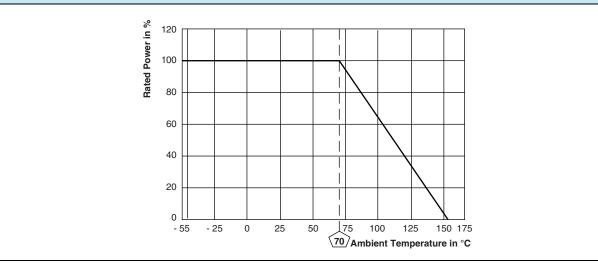
For additional information on packaging, refer to the Surface Mount Resistor Packaging document (<u>www.vishay.com/doc?31543</u>)
 ⁽¹⁾ Tape and reel packaging with plastic tape standard for all case sizes except 0201 and 1210. For the 0201 and 1210 case sizes, the product is only offered in tape and reel packaging with paper tape



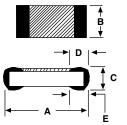
RCWP

Vishay Dale

DERATING CURVE



DIMENSIONS in inches (millimeters)



GLOBAL MODEL	A (LENGTH)	B (WIDTH)	C (HEIGHT)	D (TOP TERM)	E (BOTTOM TERM)
RCWP0201	$\begin{array}{c} 0.024 \pm 0.002 \\ (0.61 \pm 0.05) \end{array}$	$\begin{array}{c} 0.012 \pm 0.002 \\ (0.30 \pm 0.05) \end{array}$	$\begin{array}{c} 0.009 \pm 0.002 \\ (0.23 \pm 0.05) \end{array}$	$\begin{array}{c} 0.006 \pm 0.003 \\ (0.15 \pm 0.08) \end{array}$	0.006 + 0.002 - 0.004 (0.15 + 0.05 - 0.10)
RCWP0302	$\begin{array}{c} 0.034 \pm 0.004 \\ (0.86 \pm 0.10) \end{array}$	$\begin{array}{c} 0.021 \pm 0.003 \\ (0.53 \pm 0.08) \end{array}$	$\begin{array}{c} 0.013 \pm 0.003 \\ (0.33 \pm 0.08) \end{array}$	0.007 ± 0.005 (0.18 ± 0.13)	$\begin{array}{c} 0.008 \pm 0.005 \\ (0.20 \pm 0.13) \end{array}$
RCWP0402	$\begin{array}{c} 0.039 \pm 0.003 \\ (0.99 \pm 0.08) \end{array}$	0.020 ± 0.003 (0.51 ± 0.08)	$\begin{array}{c} 0.013 \pm 0.003 \\ (0.33 \pm 0.08) \end{array}$	0.010 ± 0.005 (0.25 ± 0.13)	0.010 ± 0.005 (0.25 ± 0.13)
RCWP0502	$\begin{array}{c} 0.055 \pm 0.005 \\ (1.40 \pm 0.13) \end{array}$	$\begin{array}{c} 0.023 \pm 0.003 \\ (0.58 \pm 0.08) \end{array}$	$\begin{array}{c} 0.015 \pm 0.003 \\ (0.38 \pm 0.08) \end{array}$	0.010 ± 0.005 (0.25 ± 0.13)	$\begin{array}{c} 0.015 \pm 0.005 \\ (0.38 \pm 0.13) \end{array}$
RCWP0540	$\begin{array}{c} 0.055 \pm 0.005 \\ (1.40 \pm 0.13) \end{array}$	$\begin{array}{c} 0.040 \pm 0.005 \\ (1.02 \pm 0.13) \end{array}$	$\begin{array}{c} 0.020 \pm 0.005 \\ (0.51 \pm 0.13) \end{array}$	0.010 ± 0.005 (0.25 ± 0.13)	$\begin{array}{c} 0.010 \pm 0.005 \\ (0.25 \pm 0.13) \end{array}$
RCWP0550	$\begin{array}{c} 0.055 \pm 0.005 \\ (1.40 \pm 0.13) \end{array}$	0.050 ± 0.005 (1.27 ± 0.13)	$\begin{array}{c} 0.020 \pm 0.005 \\ (0.51 \pm 0.13) \end{array}$	0.010 ± 0.005 (0.25 ± 0.13)	$\begin{array}{c} 0.015 \pm 0.005 \\ (0.38 \pm 0.13) \end{array}$
RCWP0575	$\begin{array}{c} 0.080 \pm 0.005 \\ (2.03 \pm 0.13) \end{array}$	0.050 ± 0.005 (1.27 ± 0.13)	0.020 ± 0.005 (0.51 \pm 0.13)	0.016 ± 0.008 (0.41 ± 0.20)	$\begin{array}{c} 0.015 \pm 0.005 \\ (0.38 \pm 0.13) \end{array}$
RCWP0603	$\begin{array}{c} 0.063 \pm 0.005 \\ (1.60 \pm 0.13) \end{array}$	$\begin{array}{c} 0.032 \pm 0.005 \\ (0.81 \pm 0.13) \end{array}$	$\begin{array}{c} 0.018 \pm 0.005 \\ (0.46 \pm 0.13) \end{array}$	$\begin{array}{c} 0.012 \pm 0.005 \\ (0.30 \pm 0.13) \end{array}$	$\begin{array}{c} 0.015 \pm 0.005 \\ (0.38 \pm 0.13) \end{array}$
RCWP1100	$\begin{array}{c} 0.105 \pm 0.005 \\ (2.67 \pm 0.13) \end{array}$	0.100 ± 0.005 (2.54 ± 0.13)	0.020 ± 0.005 (0.51 ± 0.13)	0.015 ± 0.005 (0.38 ± 0.13)	0.015 ± 0.005 (0.38 ± 0.13)
RCWP1206	0.125 ± 0.005 (3.18 ± 0.13)	0.063 ± 0.005 (1.60 ± 0.13)	0.020 ± 0.005 (0.51 ± 0.13)	$\begin{array}{c} 0.015 \pm 0.005 \\ (0.38 \pm 0.13) \end{array}$	$\begin{array}{c} 0.015 \pm 0.005 \\ (0.38 \pm 0.13) \end{array}$
RCWP1210	0.126 ± 0.008 (3.20 ± 0.20)	0.098 ± 0.008 (2.50 ± 0.20)	0.022 ± 0.002 (0.55 ± 0.05)	0.016 ± 0.008 (0.40 ± 0.20)	0.018 ± 0.008 (0.45 ± 0.20)
RCWP2010	0.197 ± 0.006 (5.00 ± 0.15)	0.098 ± 0.005 (2.49 ± 0.13)	0.020 ± 0.005 (0.51 ± 0.13)	0.020 ± 0.005 (0.51 ± 0.13)	0.020 ± 0.005 (0.51 ± 0.13)
RCWP2512	$\begin{array}{c} 0.250 \pm 0.006 \\ (6.35 \pm 0.15) \end{array}$	0.124 ± 0.005 (3.15 ± 0.13)	$\begin{array}{c} 0.020 \pm 0.005 \\ (0.51 \pm 0.13) \end{array}$	0.020 ± 0.005 (0.51 ± 0.13)	0.020 ± 0.005 (0.51 ± 0.13)
RCWP5100	0.105 ± 0.005 (2.67 ± 0.13)	0.050 ± 0.005 (1.27 ± 0.13)	0.020 ± 0.005 (0.51 ± 0.13)	0.015 ± 0.005 (0.38 ± 0.13)	0.015 ± 0.005 (0.38 ± 0.13)
RCWP5150	0.155 ± 0.005 (3.94 ± 0.13)	0.050 ± 0.005 (1.27 ± 0.13)	0.020 ± 0.005 (0.51 ± 0.13)	0.015 ± 0.005 (0.38 ± 0.13)	0.015 ± 0.005 (0.38 ± 0.13)
RCWP7225	0.230 ± 0.005 (5.84 ± 0.13)	0.075 ± 0.005 (1.91 ± 0.13)	0.020 ± 0.005 (0.51 ± 0.13)	0.020 ± 0.005 (0.51 ± 0.13)	0.020 ± 0.005 (0.51 ± 0.13)

Revision: 10-Mar-17

Document Number: 31011

For technical questions, contact: <u>ff2aresistors@vishay.com</u> THIS DOCUMENT IS SUBJECT TO CHANGE WITHOUT NOTICE. THE PRODUCTS DESCRIBED HEREIN AND THIS DOCUMENT ARE SUBJECT TO SPECIFIC DISCLAIMERS, SET FORTH AT <u>www.vishay.com/doc?91000</u>



Vishay

Disclaimer

ALL PRODUCT, PRODUCT SPECIFICATIONS AND DATA ARE SUBJECT TO CHANGE WITHOUT NOTICE TO IMPROVE RELIABILITY, FUNCTION OR DESIGN OR OTHERWISE.

Vishay Intertechnology, Inc., its affiliates, agents, and employees, and all persons acting on its or their behalf (collectively, "Vishay"), disclaim any and all liability for any errors, inaccuracies or incompleteness contained in any datasheet or in any other disclosure relating to any product.

Vishay makes no warranty, representation or guarantee regarding the suitability of the products for any particular purpose or the continuing production of any product. To the maximum extent permitted by applicable law, Vishay disclaims (i) any and all liability arising out of the application or use of any product, (ii) any and all liability, including without limitation special, consequential or incidental damages, and (iii) any and all implied warranties, including warranties of fitness for particular purpose, non-infringement and merchantability.

Statements regarding the suitability of products for certain types of applications are based on Vishay's knowledge of typical requirements that are often placed on Vishay products in generic applications. Such statements are not binding statements about the suitability of products for a particular application. It is the customer's responsibility to validate that a particular product with the properties described in the product specification is suitable for use in a particular application. Parameters provided in datasheets and / or specifications may vary in different applications and performance may vary over time. All operating parameters, including typical parameters, must be validated for each customer application by the customer's technical experts. Product specifications do not expand or otherwise modify Vishay's terms and conditions of purchase, including but not limited to the warranty expressed therein.

Except as expressly indicated in writing, Vishay products are not designed for use in medical, life-saving, or life-sustaining applications or for any other application in which the failure of the Vishay product could result in personal injury or death. Customers using or selling Vishay products not expressly indicated for use in such applications do so at their own risk. Please contact authorized Vishay personnel to obtain written terms and conditions regarding products designed for such applications.

No license, express or implied, by estoppel or otherwise, to any intellectual property rights is granted by this document or by any conduct of Vishay. Product names and markings noted herein may be trademarks of their respective owners.

Mouser Electronics

Authorized Distributor

Click to View Pricing, Inventory, Delivery & Lifecycle Information:

Vishay:

RCWP72253K30JKWB RCWP0550226RFKWB RCWP0575221RFKWB RCWP0575200RFKTP
RCWP510047K0FKWB RCWP057528K0FKWB RCWP2010301RFKTP RCWP05503K00JKWB
RCWP057513K7FKWB RCWP0550130KFKWB RCWP0550133KFKTP RCWP2010100RFKTP
RCWP0575787RFKWB RCWP515015M0GMWB RCWP0550374KFKWB RCWP25124K70KKTP RCWP575103JB
RCWP575401GB RCWP12061K62FKTP RCWP0575226KFKWB RCWP0575100KFKWB RCWP057519K1FKWB
RCWP057556K0FKTP RCWP2512220KKKTP RCWP722549R9FKTP RCWP0575453RFKWB
RCWP0575499RFKWB RCWP1206255RFKTP RCWP1206221RFKTP RCWP5100121RFKTP
RCWP510012R1FKTP RCWP120693K1FKTP RCWP120610M0GKTP RCWP057511R0FKWB
RCWP057540R2FKWB RCWP055024K9FKWB RCWP0575536RFKWB RCWP5752490FB RCWP12062K70GKTP
RCWP120647K5FKWB60 RCWP055030K1FKTP RCWP120675R0FKTP RCWP057538K3FKWB
RCWP0575150RJKTP RCWP251222R0JKWB RCWP722547K0KKTP RCWP72251K00JKWB
RCWP510027R4FKTP RCWP5150100KFKTP RCWP12064K99FKTP RCWP510010R0FKTP RCWP05758K25FKWB
RCWP575275JS86 RCWP057514K7FKWB RCWP12063R00JMTN RCWP5751913FTR RCWP12062R00JMTP
RCWP575275JS86RCWP057514K7FKWBRCWP12063R00JMTNRCWP5751913FTRRCWP12062R00JMTPRCWP51504K75FKWBRCWP201020R0JKS3RCWP05501K50FKWBRCWP057534K0FKWB
RCWP51504K75FKWB RCWP201020R0JKS3 RCWP05501K50FKWB RCWP057534K0FKWB
RCWP51504K75FKWBRCWP201020R0JKS3RCWP05501K50FKWBRCWP057534K0FKWBRCWP2010499RFKWBRCWP12062K00FKTPRCWP25121K00JKWBRCWP057524R3FKWB
RCWP51504K75FKWBRCWP201020R0JKS3RCWP05501K50FKWBRCWP057534K0FKWBRCWP2010499RFKWBRCWP12062K00FKTPRCWP25121K00JKWBRCWP057524R3FKWBRCWP201049R9FKWBRCWP0575187KFKWBRCWP05752K00FKWBRCWP057510K0FKTP
RCWP51504K75FKWBRCWP201020R0JKS3RCWP05501K50FKWBRCWP057534K0FKWBRCWP2010499RFKWBRCWP12062K00FKTPRCWP25121K00JKWBRCWP057524R3FKWBRCWP201049R9FKWBRCWP0575187KFKWBRCWP05752K00FKWBRCWP057510K0FKTPRCWP0550100KFKWBRCWP057568K1FKWBRCWP055010K0FKWBRCWP055014K0FKWB
RCWP51504K75FKWBRCWP201020R0JKS3RCWP05501K50FKWBRCWP057534K0FKWBRCWP2010499RFKWBRCWP12062K00FKTPRCWP25121K00JKWBRCWP057524R3FKWBRCWP201049R9FKWBRCWP0575187KFKWBRCWP05752K00FKWBRCWP057510K0FKTPRCWP0550100KFKWBRCWP057568K1FKWBRCWP055010K0FKWBRCWP055014K0FKWBRCWP05751M00FKWBRCWP055011K3FKWBRCWP5100909RFKTPRCWP515090R9GKWB
RCWP51504K75FKWBRCWP201020R0JKS3RCWP05501K50FKWBRCWP057534K0FKWBRCWP2010499RFKWBRCWP12062K00FKTPRCWP25121K00JKWBRCWP057524R3FKWBRCWP201049R9FKWBRCWP0575187KFKWBRCWP05752K00FKWBRCWP057510K0FKTPRCWP0550100KFKWBRCWP057568K1FKWBRCWP055010K0FKWBRCWP055014K0FKWBRCWP05751M00FKWBRCWP055011K3FKWBRCWP5100909RFKTPRCWP515090R9GKWBRCWP055016K2FKWBRCWP057561K9FKWBRCWP51002K20FKTPRCWP0575150RJKS560
RCWP51504K75FKWBRCWP201020R0JKS3RCWP05501K50FKWBRCWP057534K0FKWBRCWP2010499RFKWBRCWP12062K00FKTPRCWP25121K00JKWBRCWP057524R3FKWBRCWP201049R9FKWBRCWP0575187KFKWBRCWP05752K00FKWBRCWP057510K0FKTPRCWP0550100KFKWBRCWP057568K1FKWBRCWP055010K0FKWBRCWP055014K0FKWBRCWP05751M00FKWBRCWP055011K3FKWBRCWP0550100909RFKTPRCWP0515090R9GKWBRCWP055016K2FKWBRCWP057561K9FKWBRCWP51002K20FKTPRCWP0575150RJKS560RCWP05754K99FKWBRCWP055019K1FKWBRCWP05753K83FKWBRCWP057560K4FKTP
RCWP51504K75FKWBRCWP201020R0JKS3RCWP05501K50FKWBRCWP057534K0FKWBRCWP2010499RFKWBRCWP12062K00FKTPRCWP25121K00JKWBRCWP057524R3FKWBRCWP201049R9FKWBRCWP0575187KFKWBRCWP05752K00FKWBRCWP057510K0FKTPRCWP0550100KFKWBRCWP057568K1FKWBRCWP055010K0FKWBRCWP055014K0FKWBRCWP05751M00FKWBRCWP055011K3FKWBRCWP05100909RFKTPRCWP0515090R9GKWBRCWP055016K2FKWBRCWP057561K9FKWBRCWP51002K20FKTPRCWP0575150RJKS560RCWP05754K99FKWBRCWP055019K1FKWBRCWP05753K83FKWBRCWP057560K4FKTPRCWP057540K2FKWBRCWP055015K4FKWBRCWP51005K60JKWBRCWP120682R0JKS2