

# **PSP-480 Series Specifications**









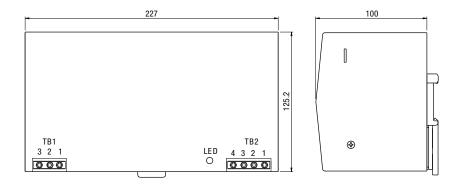


#### Features:

- Built-in passive PFC function compliance to EN61000-3-2
- High efficiency 89% and low dissipation
- Protections: Short Circuit / Overload / Overvoltage / Over temperature
- Cooling by free air convection
- Built-in constant current limiting circuit
- DIN rail mountable
- UL 508(industrial control equipment)approved
- EN61000-6-2(EN50082-2) industrial immunity level
- 100% full load burn-in test
- 3 year warranty

OUTPUT	Cat. No.	PSP-48024	PSP-48048
	DC VOLTAGE RATED CURRENT CURRENT RANGE RATED POWER RIPPLE & NOISE (max)	24V 20A 0 ~ 20A 480W 120mVp-p	48V 10A 0 ~ 10A 480W 120mVp-p
	VOLTAGE ADJ. RANGE VOLTAGE TOLERANCE	24 ~ 28V ±1.0%	using a 12 twisted pair-wire terminated with a 0.1 µF & 47 µF parallel capacitor. $48 \sim 53V \\ \pm 1.0\%$
INPUT	LINE REGULATION LOAD REGULATION SETUP, RISE TIME HOLD UP TIME (Typ.)	Tolerance: includes set up tolerance, line regulation at ±0.5% ±1.0% 1200ms, 40ms / 230VAC at full load 16ms / 230VAC	±0.5%   ±1.0%
PROTECTION	VOLTAGE RANGE FREQUENCY RANGE POWER FACTOR (Typ.) EFFICIENCY (Typ.) AC CURRENT (Typ.) INRUSH CURRENT (Typ.) LEAKAGE CURRENT	180 ~ 264 VAC by switch 250 ~ 37 47 ~ 63Hz ≥0.7 89% 4A / 230VAC COLD START 27A / 115VAC 45A / 2 ≤ 3.5mA / 240VAC	
ENVIRONMENT	OVERLOAD  OVERVOLTAGE  OVERTEMPERATURE	105 ~ 150% rated output power Protection type: Constant current limiting, recovers au 30 ~ 36V Protection type: Shut down overvoltage, re-power on 100°C $\pm$ 5°C (TSW: detect on heat sink of Protection type: Shut down overvoltage, recovers auto	54 ~ 60V to recover f power switch)
SAFETY & EMC	WORKING TEMP. WORKING HUMIDITY STORAGE TEMP., HUMIDITY TEMP. COEFFICIENT VIBRATION MOUNTING	$-20 \sim +70^{\circ}\text{C}$ (Refer to output load derati $20 \sim 95\%$ RH non-condensing $-20 \sim +85^{\circ}\text{C}$ , $10 \sim 95\%$ RH $\pm 0.03\%$ / $^{\circ}\text{C}$ (0 $\sim 50^{\circ}\text{C}$ ) $10 \sim 500$ Hz, 2G 10min./1cycle, 60 min. Compliance to IEC60068-2-6	
OTHERS	SAFETY STANDARDS  WITHSTAND VOLTAGE ISOLATION RESISTANCE EMI CONDUCTION & RADIATION HARMONIC CURRENT EMS IMMUNITY	I/P-O/P, I/P-FG, O/P-FG: ≥100M Ohms / Compliance to EN55022 (CISPR22); Clar Compliance to EN61000-3-2,-3 Compliance to EN61000-4-2,3,4,5,6,8,1 heavy industry level; criteria A	
	MTBF DIMENSION PACKING	180.9K hrs min. MIL-HDBK-217K (25°0 227x125.2x100mm (WxHxD) 2.4Kg; 6pcs / 15Kg / 1.75CUFT All parameters NOT specially mentioned are measured.	d at 230V AC input, rated load and 25°C of ambient temperature.

## **Mechanical Specification**



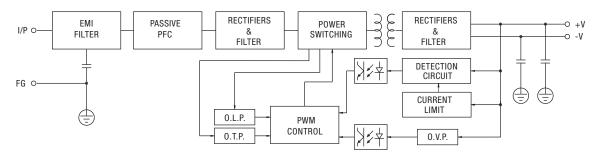
TB1 Terminal Pin. No Assignment

Pin No.	Assignment	
1	AC/L	
2	AC/N	
3	FG ⊕	

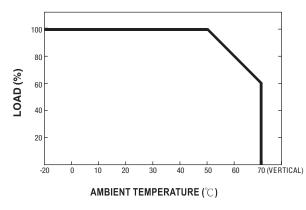
TB2 Terminal Pin. No Assignment

Pin No.	Assignment
1,2	DCOUTPUT+V
3,4	DCOUTPUT-V

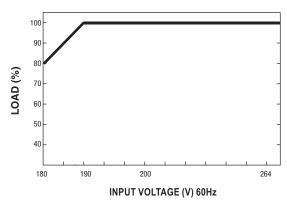
### **Block Diagram**



## **Derating Curve**



## **Output Derating VS Input Voltage**



Note: All dimensions are in millimeters, to convert to inches multiply by 0.03937.