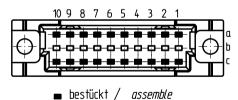
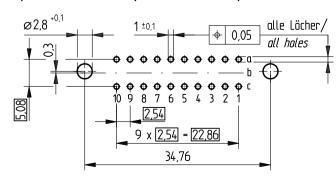
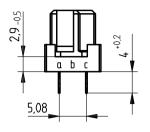


## Bestückungsplan / contact layout



## Leiterplatten-Lochbild / PCB drillhole pattern





Tauchlötaschluß 0,65 x 0,3 mm / solder terminal 0,65 x 0,3 mm Isolierwerkstoff / housing material : PBT GF30

Bauart 7 / type 7

Anforderungsstufe 2 = 400 Steckzyklen / performance class 2 = 400 mating cycles Fehlende Maße und Angaben nach IEC 60 603-2 / DIN EN 60 603-2 Missing information and dimensions per IEC 60 603-2

om DIN 34	Information:		Tolerances	All Dimensions in mm	Scale 2:1
tection memo fro	All rights reserved. Only for information. To insure that this is t version of this drawing contact one of the ERN before using.	, please			Federleiste C/3, 20 Löt  Fem. Connector C/3, 20 Solder
nsider pro	before using.		EBNI WWW.	ERNI.com	284318
ပိ	Index	Date	H:00062556	i.SZA	STVC/3

## **Mouser Electronics**

**Authorized Distributor** 

Click to View Pricing, Inventory, Delivery & Lifecycle Information:

**ERNI Electronics**:

284318